
# QUARIER









Five hundred yards from Princess Parkway and half a mile from the intersection with the Manchester Outer Ring Road, Varsity Quarter is perfectly situated for access to all parts of the city, as well as travel further afield. The development is less than 20 minutes' drive from the city centre and Manchester Airport. Several bus routes run along Sale Road, and Northern Moor Metro stop, three quarters of a mile away, provides fast links to the city centre and Manchester Airport. There are also quiet cycle routes around the area, extending into central Manchester and Salford Quays.

























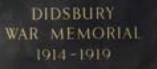






A small shopping precinct at Sale Circle, five minutes walk from Varsity Quarter, includes a pharmacy, a post office, convenience stores, a hardware shop, hairdressers and food takeaways. Half a mile eastwards, Palatine Road is a busy high street with food stores, a Tesco Metro, a Co-op, a large greengrocer, hairdressers, cafés, restaurants and other specialists. Sale town centre, two and a half miles away, includes Sainsbury, Aldi and Tesco supermarkets, and a Leisure Centre with swimming pools, a gym and sports facilities. The vast choice of cultural amenities and entertainment venues throughout Greater Manchester is complemented by some distinctive local organisations including an amateur theatre club just off Palatine Road and the volunteer-run

Block Cinema.



TO THE MEMORY OF THE SACRED DEAD OF THIS VILLAGE WHO HAVING LEFT ALL THAT WAS DEAR TO THEM, ENDURED HARDSHIPS FACED DANGERS AND FINALLY PAID THE SUPREME SACRIFICE IN DEFENCE OF KING AND COUNTRY.

LET THEIR NAMES BE EVER SEMEMBERED WITH GRATITUDE













# Plot Information



Turing page 14

Pankhurst

page 16

Dalton page 18

> Wilson page 20

Burnett page 22

Burgess page 24

McKellen

page 26

Joule page 28

Winterson page 30

Lowry page 32

Housing

Affordable

Plots 143-154 and 214-222 are to be built using timber frame construction.

Dimensions may vary, please speak to the Development Sales Manager for more details.

or warranty. External appearance may be subject to variation upon completion of the project. Please note that the site plan

The artist's impressions (computer-generated graphics) have been prepared for illustrative purposes and are indicative

only. They do not form part of any contract, or constitute a representati

--

# Turing

The elegant lounge opens on to a beautifully planned kitchen and dining room, where french doors add a fresh, open appeal and a dedicated utility area helps to separate laundry from leisure. Upstairs, the en-suite principal bedroom and the landing both include generously sized cupboards.

Kitchen/Dining 3.32m x 4.77m

10'11" x 15'8"

Lounge 3.64m x 4.49m

11'11" x 14'9"

1.25m x 2.00m 4'1" x 6'7" WC

Laundry

1.25m x 1.67m 4'1" x 5'6"

Principal Bedroom 3.71m x 3.27m 12'2" x 10'9" En-Suite

1.46m x 2.03m 4'9" x 6'8"

Bedroom 2 2.52m x 4.18m 8'3" x 13'9"

Bedroom 3 2.04m x 3.11m

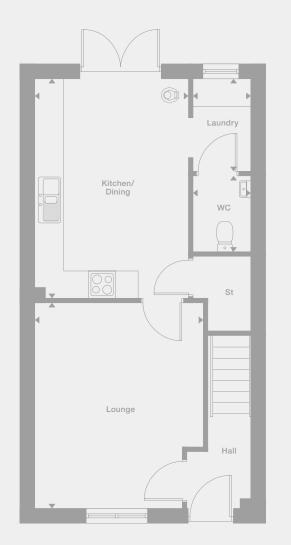
8'3" x 5'8"

6'8" x 10'2" Bathroom 2.52m x 1.72m Floor Space 940 sq ft

Plots may be a mirror image of the floor plans. Please see Development Sales Manager for details



First Floor Ground Floor



Office space area



# Pankhurst

Featuring dual aspect windows in the lounge, kitchen and bedroom two, and french doors in the dining area, this inviting home is filled with natural light. The principal bedroom is en-suite with storage, and the third bedroom could become a practical home office.

Kitchen/Dining 4.66m x 3.72m 15'3" x 12'3"

Lounge 4.66m x 3.68m 15'3" x 12'1"

WC 1.70m x 0.95m 5'7" x 3'1" Principal Bedroom 3.37m x 3.68m 11'1" x 12'1"

En-Suite 1.20m x 2.89m 3'11" x 9'6"

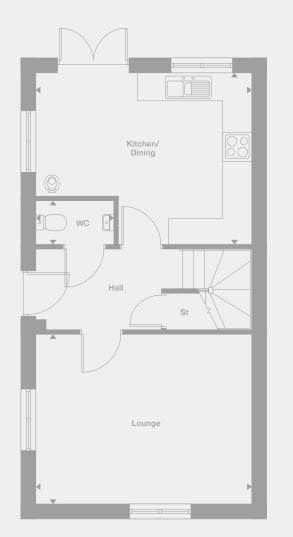
Bedroom 2 2.54m x 3.72m 8'4" x 12'3"

Bedroom 3 2.02m x 3.72m 6'8" x 12'3"

Bathroom 1.89m x 2.55m 6'2" x 8'4" Floor Space 941 sq ft Plots may be a mirror image of the floor plans. Please see Development Sales Manager for details

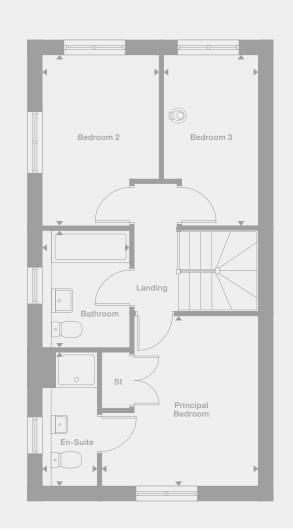


Ground Floor



Photography/CGI represents typical Miller Homes' interiors and exteriors. Please note devational treatments may vary. All plans in this brochure are not drawn to scale and are for illustrative purposes only. Consequently, they do not form part of any contract. Room layouts are provisional and may be subject to alteration. Please refer to the Important Notice' section at the back of this brochure for more information.

Office space area



# Dalton

The welcoming lounge complements an airy kitchen and dining room that presents an ideal hub for family life, and an impressive backdrop to entertaining. One bedroom is en-suite, two include built-in storage, and two large hall cupboards provide space for bulky items like sports equipment.

Kitchen/Dining 5.51m x 3.34m

18'1" x 11'0"

Lounge 11'3" x 12'6"

Laundry 1.65m x 1.46m 5'4" x 4'8"

WC 1.59m x 1.46m 5'2" x 4'8"

Principal Bedroom 3.40m x 3.18m 11'2" x 10'5"

En-Suite 2.02m x 1.54m

6'8" x 5'1" Bedroom 2 3.23m x 4.40m

10'7" x 14'5" Bedroom 3 2.17m x 4.40m 7'1" x 14'5"

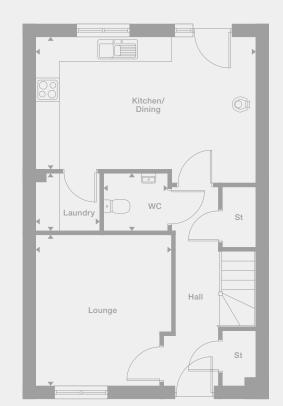
Bathroom 1.98m x 2.15m 6'6" x 7'1"

Floor Space 1,044 sq ft

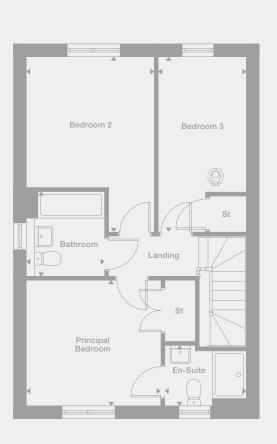
Plots may be a mirror image of the floor plans. Please see Development Sales Manager for details



First Floor Ground Floor



Office space area



# Wilson

A superbly practical utility room on ground level means that the magnificent open plan first floor can be dedicated to relaxed dining, conversation and pleasure. French windows and a juliette balcony bring a delightful focal point, and the en-suite principal bedroom adds a luxurious touch.

**Laundry** 3.47m x 1.78m 11'5" x 5'10"

WC 1.60m x 1.58m 5'3" x 5'2"

Kitchen 3.18m x 3.00m 10'5" x 9'10"

Lounge/Dining 5.16m x 4.37m 16'11" x 14'4"

Principal Bedroom 2.86m x 2.84m Floor Space 1,065 sq ft

En-Suite 1.77m x 2.03m 5′10″ x 6′8″

9'5" x 9'4"

Bedroom 2 3.18m x 3.05m 10'5" x 10'0"

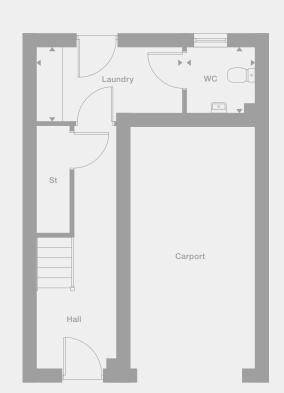
Bedroom 3

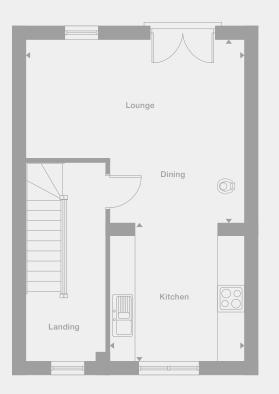
2.20m x 2.83m

7'3" x 9'3" Bathroom 2.20m x 1.70m 7'3" x 5'7"

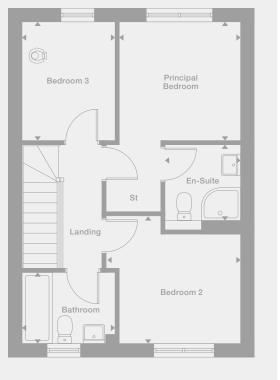
Plots may be a mirror image of the floor plans. Please see Development Sales Manager for details

Second Floor Ground Floor First Floor





Office space area



# Burnett

Bifold doors open to transform the kitchen into a striking garden setting for social gatherings, while the first floor lounge provides a comfortable retreat. With a dedicated study on the ground floor, and an additional shower room between the two second floor bedrooms, this is a flexible, appealing home.

Kitchen/Dining 4.50m x 3.39m 14'9" x 11'1"

Study 2.44m x 1.93m 8'0" x 6'4"

Laundry 2.44m x 1.60m 8'0" x 5'3"

6'4" x 3'0"

**WC** 1.95m x 0.92m

**Lounge** 4.49m x 2.79m 14'9" x 9'2"

Bedroom 2

14'9" x 10'6"

Bathroom

8'0" x 6'5"

2.44m x 1.95m

4.49m x 3.20m

Principal Bedroom 79m 4.50m x 3.31m 14'9" x 10'0"

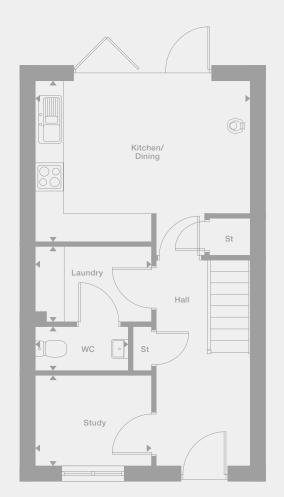
> Bedroom 3 4.49m x 3.20m 14'9" x 10'6"

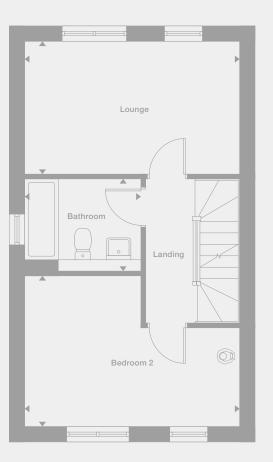
> > Bathroom 2 2.31m x 1.42m 7'7" x 4'8"

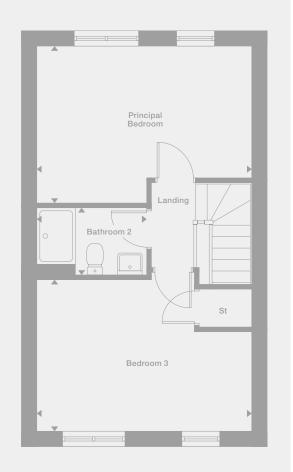
Floor Space 1,181 sq ft Plots may be a mirror image of the floor plans. Please see Development Sales Manager for details



Ground Floor First Floor Second Floor







Photography/CGI represents typical Miller Homes' interiors and exteriors. Please note elevational transments may vary. All pleas in the brochure are not purposes only. Consequently, they do not form part of any contract. Hoom layouts are provisional and may be subject to alteration. Please refer to the important Notice's section at the back.

Office space area

# Burgess

The impressive dual aspect kitchen's bifold doors, the sumptuous en-suite principal bedroom, the informal family room and the charming juliette balcony on the lounge, all combine to give this home a premium feel. There is also a delightful little terrace opening from the third bedroom.

Kitchen/Dining 4.50m x 3.52m 14'9" x 11'7"

Laundry 1.70m x 1.27m 5'7" x 4'2"

Family 2.92m x 3.88m 9'7" x 12'9"

WC 1.70m x 1.11m 5'7" x 3'8"

Lounge 4.50m x 3.87m 14'9" x 12'8"

Bedroom 2 4.50m x 2.78m 14'9" x 9'1"

Bathroom

6'10" x 8'3"

2.07m x 2.52m

Principal Bedroom 4.50m x 3.52m Floor Space 1,280 sq ft

En-Suite 1.71m x 1.76m 5'7" x 5'9"

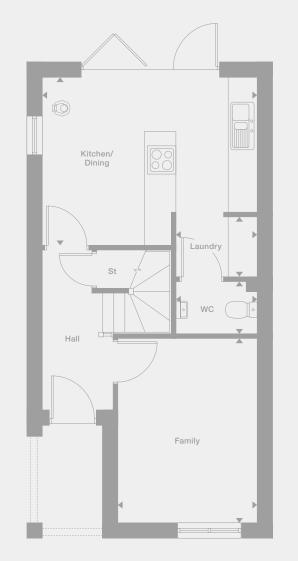
14'9" x 11'7"

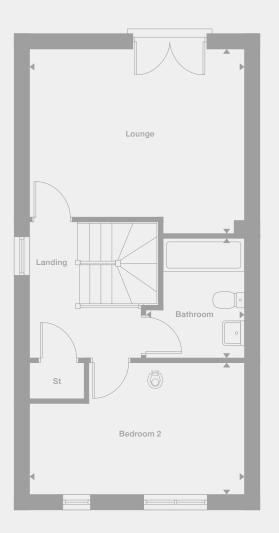
Bedroom 3 4.50m x 3.88m 14'9" x 12'9"

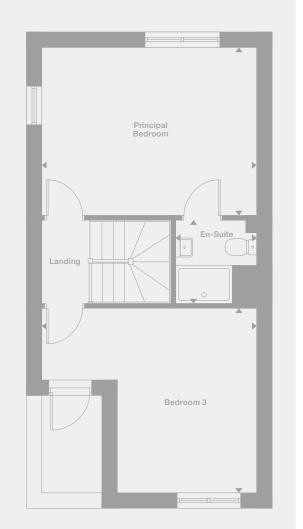
Plots may be a mirror image of the floor plans. Please see Development Sales Manager for details



First Floor Second Floor Ground Floor







Office space area

# McKellen

The generously proportioned kitchen incorporates french doors that introduce garden access, as well as a focal point, to the dining area. A fourth bedroom adds flexibility, and the dual aspect en-suite principal bedroom, with its dormer window and walk-in dressing area, has a special charm.

Kitchen/Dining 4.83m x 3.92m 15'10" x 12'10"

Lounge 3.84m x 3.77m 12'7" x 12'4"

WC 1.55m x 1.11m 5'1" x 3'8" Bedroom 2 2.87m x 3.08m

9'5" x 10'1"

Bedroom 3
2.53m x 2.57m

8'4" x 8'5"

Bedroom 4

7'3" x 8'5"

Bathroom

6'3" x 6'3"

2.21m x 2.57m

1.94m x 1.94m

**Dressing** 2.25m x 1.84m 7'5" x 6'0"

12'7" x 17'8"

Principal Bedroom 3.84m x 5.38m

En-Suite 2.48m x 1.84m 8'2" x 6'0"

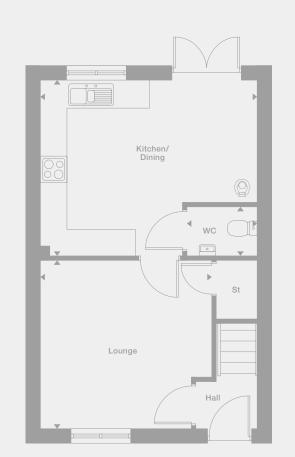
Floor Space

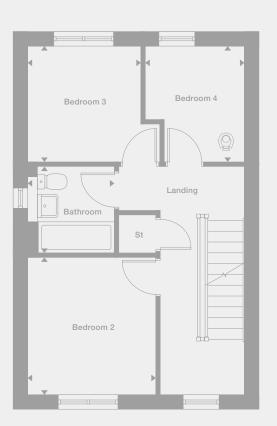
1,177 sq ft

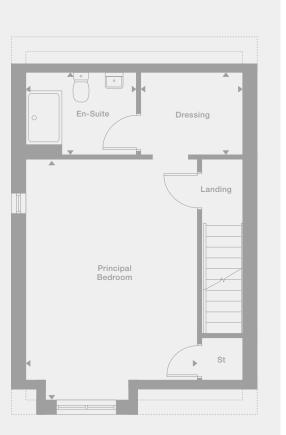
Plots may be a mirror image of the floor plans. Please see Development Sales Manager for details



Ground Floor First Floor Second Floor







Photography/CGI represents typical Miller Homes' interiors and exteriors. Please note levational treatments may Please note levational treatments may be used to be used to be used to be used to scale and are for illustrative purposes only. Consequently, they do not form part of any contract. Room layouts are provisional and may be subject to alteration. Please refer to the "Important Notice" section at the back

Office space area

# Joule

Arranged around a spacious entrance hall and gallery landing, this is an attractive, adaptable family home. The kitchen and dining room features french doors and a laundry, the principal bedroom is en-suite, and the fourth bedroom presents an opportunity to create an office or studio.

Kitchen/Dining

5.95m x 3.43m 19'6" x 11'3"

Lounge 3.90m x 4.22m 12'10" x 13'10"

Laundry 1.61m x 1.52m 5'3" x 5'0"

WC 1.55m x 1.12m 5'1" x 3'8"

Principal Bedroom 3.35m x 3.50m 11'0" x 11'6"

En-Suite 1.56m x 2.01m

5'1" x 6'7" Bedroom 2

3.35m x 3.32m 11'0" x 10'11"

Bedroom 3 2.51m x 3.04m 8'3" x 10'0"

Bedroom 4 2.50m x 2.07m 8'2" x 6'10"

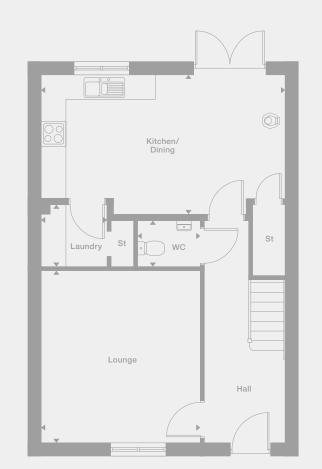
Bathroom 1.69m x 2.01m 5'7" x 6'7"

Floor Space 1,158 sq ft

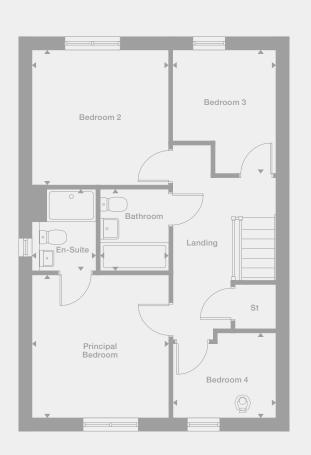
Plots may be a mirror image of the floor plans. Please see Development Sales Manager for details



First Floor Ground Floor



Office space area



29

# Winterson

The impressive lounge leads into an exciting kitchen opening to the garden, a natural, light-filled hub for family life. There is a dedicated laundry room with a separate back door, and an opulent en-suite principal bedroom. The fourth bedroom is perfect for overnight guests.

Kitchen/Dining 5.82m x 3.33m 19'1" x 10'11"

Lounge

3.38m x 4.93m 11'1" x 16'2"

Laundry 1.64m x 2.28m 5'5" x 7'6"

WC 1.64m x 0.96m 5'5" x 3'2"

Principal Bedroom 4.38m x 4.30m 14'4" x 14'1"

En-Suite 2.09m x 2.45m 6'10" x 8'1"

Bedroom 2 3.73m x 2.92m 12'3" x 9'7"

Bedroom 3 3.73m x 2.92m 12'3" x 9'7"

Bedroom 4 3.09m x 2.65m 10'1" x 8'8"

Bathroom 1.92m x 2.14m 6'4" x 7'0"

Floor Space 1,184 sq ft

Plots may be a mirror image of the floor plans. Please see Development Sales Manager for details



First Floor Ground Floor



Bedroom 2 Bedroom 3 Landing Bedroom 4 Principal Bedroom

Office space area

# Lowry

An inspiring setting for relaxed dining and conversation, the breathtaking kitchen extends past french doors into an informal family area that complements the more formal lounge. There is a separate laundry room, and the four bedrooms include a charming en-suite principal bedroom accessed via a walkthrough dressing area.

Kitchen 3.10m x 2.78m 10'2" x 9'1"

Dining

2.06m x 2.78m 6'9" x 9'1"

Family 3.07m x 2.52m 10'1" x 8'3"

Lounge 2.98m x 3.83m 9'9" x 12'7"

Laundry 1.63m x 1.26m 5'4" x 4'2"

WC 1.55m x 1.26m 5'1" x 4'2"

16'11" x 12'6" En-Suite 2.64m x 1.44m

> 8'8" x 4'9" Dressing 2.64m x 1.16m 8'8" x 3'9"

Principal Bedroom

5.16m x 3.81m

Bedroom 3 2.53m x 4.22m 8'4" x 13'10"

Bedroom 2

9'9" x 12'6"

2.97m x 3.81m

Bedroom 4 3.82m x 3.01m 12'6" x 9'11"

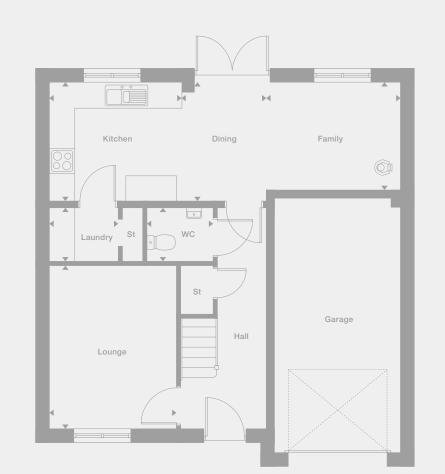
Bathroom 2.45m x 3.01m 8'1" x 9'11"

Floor Space 1,270 sq ft

Plots may be a mirror image of the floor plans. Please see Development Sales Manager for details



First Floor Ground Floor



Office space area



# Specification

## Kitchen/Laundry

Contemporary style fitted kitchen with selection of colour choices

40mm PVC edged or 40mm Premium Range (Current choice of 14 PVC edged and 6 premium worktops) with matching 95mm post-formed upstand to walls

Zanussi single oven, gas hob, chimney style hood and stainless steel splashback

Blanco Lanis 1½ bowl slim-line stainless steel sink top and Vado Kori style taps

Ideal Standard's Concept contemporary and master bedroom style white sanitaryware

Bathroom/En-Suites

Soft close toilet seat to bathroom

Low profile shower tray with silver framed clear glass enclosure

Porcelanosa ceramic wall tiles to bathroom and en-suites (please refer to drawings for specific areas)

LED brushed steel downlights

### Electrical

TV socket to lounge

BT and Virgin Media ready

and switches USB charging

White sockets

socket to kitchen Front doorbell and chime

Battery operated carbon monoxide detectors (locations vary)

Mains wired (with battery back-up) smoke detectors

PIR operated porch light

Power and lighting to integral garages

Photovoltaic roof panels (development specific and position specific to plot orientation ask for details)

### Heating

Gas fired central heating throughout

Thermostatically controlled radiators to french casement room thermostats are fitted)

Programmable control and rainwater goods of heating zones (where applicable)

### Exterior

Double glazed PVCu windows

Double glazed PVCu all rooms (except where doors to patio/garden (where layout permits)

PVCu facias, soffits

Multi point locking system to front and rear/side doors

House numbers ready fitted

steel garage door (where applicable) Electric vehicle charging point

Up-and-over

### Decorative

Moulded skirting boards and architraves

newels to staircase Smooth finish ceilings, 1.8m close board solid painted in white

White internal ladder profile style doors with chrome handles

Walls painted in white

Woodwork painted in white

Landscaping

Turf to front garden

2.1m close board solid Moulded spindles and fencing with matching gate (rear garden)

fencing between plots

Rotovated top soil to rear garden

All customer choices and optional extras can only be included at an early stage of building construction. Please check with the Development Sales Manager for specific details. These sales particulars do not constitute a contract, form part

# The Miller Difference

# The Miller Difference Helping where

Every home we build is the start of an adventure. For more than 85 years we've watched people stamp their individual personalities on the homes we build. What we create is your discovery. And we're starting point. Our job is to make sure it's the best one possible.

For more than three generations, we've been listening to our customers. We know what you expect: the achieve it. And we'll highest quality materials, still be on hand, ready the most skilled workmanship, ready to be shaped around your lifestyle.

### Built on trust

Figures and statistics matter. We have, for example, a five star rating for Customer Satisfaction, the best possible, from the Home Builders Federation. Even more important, though, is the feedback we get from our customers. After we've been with them on the journey from their first enquiry we never lose sight to settling into their new home, well over 90% say they would recommend us. That's the real measure of the trust they place in us.

# we can

You might already

have a clear picture of life in your new home. Or it might be a blank canvas. Either way, getting there is an exciting journey of here to help. From the first time you contact us, whether by phone, video call or a tour of **Shaped around you** a show home, we'll be listening carefully. Only you know what you want, but we'll be working with you to to help, long after you move in, quietly sharing your pride and satisfaction.

### Pushing up standards

From beautiful locations and superb architectural design to work and exceptional finishes, our expertise is widely acknowledged. Our award-winning developments embrace touch, whether by state-of-the art technologies and green thinking, but of the importance of craftsmanship. Every step is subject to rigorous Quality Assurance checks, and we reward our highly trained teams for safe and careful practice.

### A smooth customer journey

Our award-winning service reflects the same high standards. As we guide you through your choices, decades of experience inform every step. So you can relax and enjoy the journey, knowing you have all the information you need.

## With you every step of the way

After meeting your Development Sales Manager, who will help you choose and buy your new home, you'll be introduced to your aspect of the building work. They'll both be happy to answer any questions you have.

Fully involved Your new home will meticulous construction quickly be moulded to your personal choices. So will our service. Once you tell us how you want to keep in phone, text, email, our homes, in sustainable custom designed app or communities, we're via our website, that's helping to build how we'll keep you regularly updated and for everyone. informed. You'll be able Including ourselves. to access all the records of meetings, and see what happens next.

## Make it your own

Even before you move in, there's the excitement of planning your interior. Choosing tiles and worktops, making decisions about appliances. We'll help wherever we can. Our Visualiser, for example, can help you make selections online then see them for real in the Sales Centre. Already, it's becoming your own, personal, space. At a safe time during building, we'll invite you to visit your new home for a Progress Meeting where you can see the craftsmanship and Site Manager, who will attention to detail for be responsible for every yourself before it's covered up by fittings and finishes.

### A place to grow

For us, the mark of success is seeing every home become unique, an individual reflection of the people who live there, and watching it become part of a thriving community. By creating sustainable a sustainable future











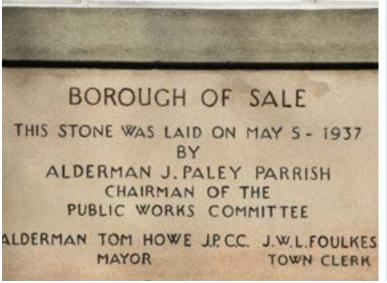


One of the most exciting features of Varsity Quarter is its proximity to some of the finest outdoor attractions and urban wild areas in the area. Wythenshaw Park, five minutes walk away, comprises of more than 100 hectares of woodlands and meadow, a city farm and play facilities. Half a mile to the north, paths through Kenworthy Woods lead to scenic walks along the Mersey and Chorlton Water Park, a nature reserve with adventure play amenities for young people. The Withington Club is the nearest of five golf courses within walking distance.































Rack House Primary School, St Aidan's RC Primary School and Pioneer House High School are all within ten minutes walk. Both primaries are assessed as 'Good' by Ofsted, and Pioneer House has been awarded 'Outstanding' status. There is also comprehensive health provision. Two dental surgeries sit just 250 yards from the entrance to the development, two medical practices, the Northenden Group and the Northern Moor Practice, can be found within threequarters of a mile, and . Wythenshaw Hospital, two miles away, has a 24-hour A&E Department.



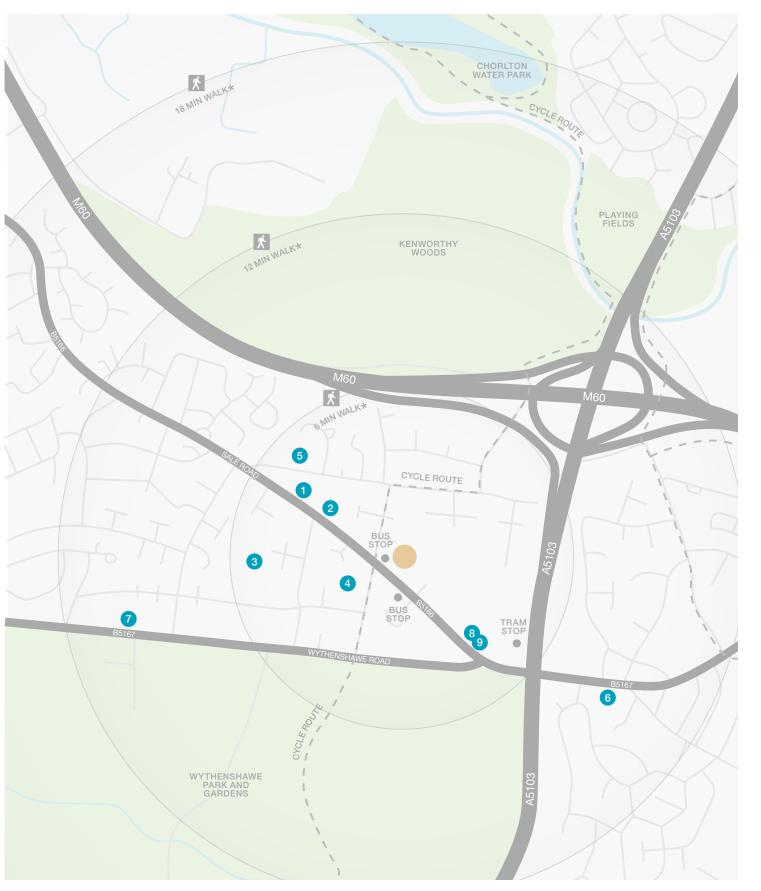




# Useful Contacts

- 1 Sale Road Post Office 128 Sale Road 0345 611 2870
- 2 Rowlands Pharmacy 104 Sale Road 0161 998 2124
- 3 Rack House Primary School Yarmouth Drive 0161 998 2544
- 4 St Aidan's RC Primary School Rackhouse Road 0161 998 4126
- 5 Pioneer House High School 200 Yewtree Lane 0161 241 8100
- 6 The Northenden Group Medical Practice 489 Palatine Road 0161 998 3206
- 7 The Northern Moor Medical Practice 216 Wythenshaw Road 0161 998 2503
- 8 Glen Maye Dental Practice Sale Road 0161 998 5588
- 9 Northenden House Orthodontics Sale Road 0161 998 2622

Sale Leisure Centre Broad Road 0161 749 2570



# How to find us

### From the M60 Manchester Outer Ring Road travelling clockwise

Leave the M60 at junction 4 to join the M56 following signs for the Airport. Leave the M56 at junction 2 to join the A560, and take the second exit at the next two roundabouts, the first signposted for the A560 and the second for the M56. At the junction with the M56 take the third exit, for Wythenshaw Park. Bear left for Northenden then turn right onto the B5166 at the lights, and after quarter of a mile the entrance to Varsity Quarter is on the right.

### From the M60 Manchester Outer Ring Road travelling anticlockwise

Leave the M60 at junction 5, joining the A5103, then bear left to take the first exit for Northenden via the B5166. Turn right at the traffic lights, and after quarter of a mile the entrance to Varsity Quarter is on the right.

Sat Nav: M23 0DD

Development Opening Times: 7 days, 10.30am -5.30pm

03301730022





We've been building homes since 1934, that's three generations of experience. We've learned a lot about people and that's made a big difference to what we do and how we do it. We're enormously proud of the homes we build, combining traditional craftsmanship with new ideas like low carbon technologies. The big difference is that we don't stop caring once we've finished the building, or when we've sold the house, or even once you've moved in. We're there when you need us, until you're settled, satisfied and inviting your friends round.

# millerhomes

### Important Notice

Although every care has been taken to ensure the accuracy of all the information given, the contents do not form part of any contract, or constitute a representation or warranty, and, as such, should be treated as a guide only. Interested parties should check with the Development Sales Manager and confirm all details with their solicitor. The developer reserves the right to amend the specification, as necessary, without prior notice, but to an equal or higher standard. Please note that items specified in literature and showhomes may depict appliances, fittings and decorative finishes that do not form part of the standard specification. The project is a new development which is currently under construction. Measurements provided have not been surveyed on-site. The measurements have been taken from architect's plans, and, as such, may be subject to variation during the course of construction. Not all the units described have been completed at the time of going to print and measurements and dimensions should be checked with the placement of the programment of the

millerhomes.co.uk