

Kedleston Grange Allestree

millerhomes

the place to be[®]

A new home. The start of a whole new chapter for you and your family. And for us, the part of our job where bricks and mortar becomes a place filled with activity and dreams and fun and love. We put a huge amount of care into the houses we build, but the story's not finished until we match them up with the right people. So, once you've chosen a Miller home, we'll do everything we can to make the rest of the process easy, even enjoyable. From the moment you make your decision until you've settled happily in, we'll be there to help.





Living in Allestree 04 Welcome home 06 Floor plans 08 How to find us 36

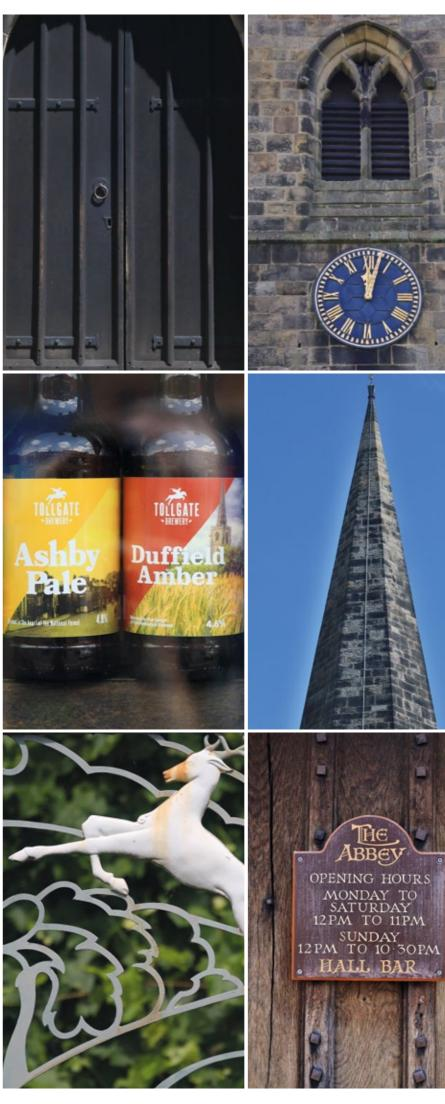
the place to be[®]






The pleasant, almost rural setting of Kedleston Grange contrasts with the convenience of its location. Just a short walk from the main campus of the University of Derby, the development is around a mile from the A38 Queensway, offering easy access to destinations throughout the Midlands, and two and a half miles from the rich assortment of theatres, cinemas, galleries, restaurants and nightlife in and around Derby city centre. Frequent bus services linking Allestree with Derby stop in Allestree Lane, around ten minutes walk from the development, and direct rail services from Derby operate to Sheffield, Bristol, Cardiff, Birmingham and other destinations including London St Pancras, just over an hour and a half away.

















On the edge of the sought after suburb of Allestree, with countryside stretching to the west and the magnificent Kedleston Park a short walk away, this exciting selection of energy efficient two, three, four and five bedroom homes and one and two bedroom apartments has been conceived to create a diverse, beautifully landscaped and highly desirable new neighbourhood combining excellent transport links and amenities with a real sense of place.

Welcome to Kedleston Grange.



The artist's impressions (computergenerated graphics) have been orepared for illustrative purposes and are indicative only. They do not form part of any contract, or constitute a epresentation or warranty. External appearance may be subject to variation poon completion of the project.

Type A

Overview

Looking out onto pleasant green landscaping, this stylish apartment occupies a prime position within Kedleston Grange. Combining style with enormous convenience, the triple aspect open plan living area divides naturally into an expertly planned kitchen

and a light-filled, inviting leisure space. Kitchen/Dining/Living Floor Space 6.441m x 3.086m 465 sq ft

> Plots 212, 346

Bathroom 1.941m x 2.113m 6'4" x 6'11"

21'2" x 10'2"

Master Bedroom 4.226m x 2.715m 13'10" x 8'11"

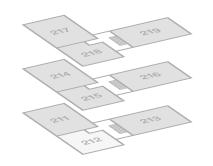




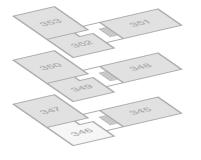


Kedleston Grange

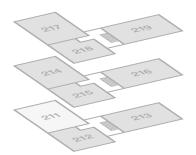
Plots 211-219



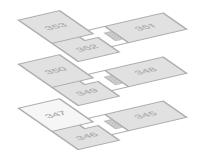
Plots 345-353



Plots 211-219



Plots 345-353



Floor Space 642 sq ft

Plots 211, 347 Kitchen/Dining/Living Type B 6.441m x 3.865m 21'2" x 12'8"

Master Bedroom 3.723m x 3.791m 12'3" x 12'5"

Bedroom 2 2.625m x 3.085m 8'7" x 10'1"

Bathroom 2.011m x 2.270m 6'7" x 7'5"



Overview

With windows at either end, looking out over an open landscaped area to the front and the parking courtyard to the rear, the open plan living space of this welcoming ground floor apartment balances the best of contemporary living with a timeless, natural ambience.



Type C

Overview

The dual aspect outlooks in the open plan living space, add a special character to this unique apartment. The kitchen combines striking visual appeal with ergonomic practicality, and there is a generously sized cloak cupboard by the front door.

Kitchen/Dining/Living Floor Space 3.730m x 6.441m 635 sq ft

> Plots 216, 348

Bedroom 2 2.633m x 3.251m 8'8" x 10'8" Bathroom 2.368m x 2.011m

7'9" x 6'7"

12'3" x 21'2"

8'6" x 14'5"

Master Bedroom

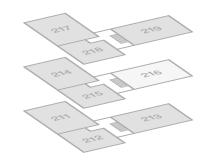
2.585m x 4.404m



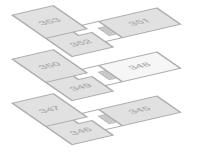




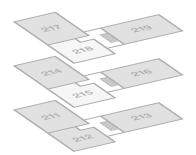
Plots 211-219



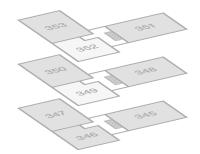
Plots 345-353



Plots 211-219



Plots 345-353



Kedleston Grange

10

Floor Space 465 sq ft

Plots 215, 218, 349, 352

Kitchen/Dining/Living Type D 6.441m x 4.116m 21'2" x 13'6"

Master Bedroom 4.226m x 2.978m 13'10" x 9'9"

Bathroom 1.941m x 1.956m 6'4" x 6'5"

Overview

The dramatic L-shaped, triple aspect living space presents a superb setting for contemporary living, with its practical, open-plan design with windows filling the space with natural light. In the second floor apartment two of the windows, including the bedroom window, are attractive dormers.



† Window not applicable to plots 218 and 352

Type E

Overview

The entrance hall, with its useful cloak cupboard by the front door, leads through to an exciting, well proportioned dual aspect living area that offers enormous flexibility, alongside all the convenience of modern open plan design. The second bedroom presents ideal guest accommodation.

Kitchen/Dining/Living Floor Space 3.747m x 6.441m 635 sq ft

> Plots 213, 345

Bedroom 2 3.085m x 2.625m 2.270m x 2.011m

10'1" x 8'7"

12'4" x 21'2"

12'5" x 12'3"

Master Bedroom

3.791m x 3.723m

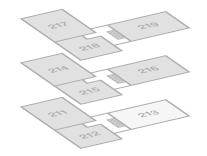
Bathroom 7'5" x 6'7"



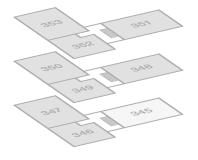




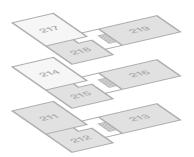




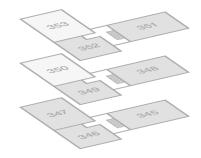
Plots 345-353



Plots 211-219



Plots 345-353



† Window not applicable to plots 217 and 353

12

Floor Space 642 sq ft

Plots 214, 217, 350, 353

Kitchen/Dining/Living Type F 6.441m x 3.848m 21'2" x 12'7"

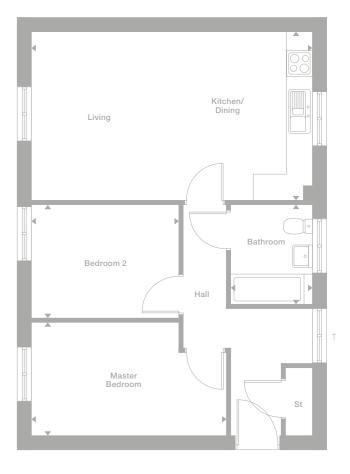
Master Bedroom 4.450m x 2.600m 14'7" x 8'6"

Bedroom 2 3.364m x 2.618m 11'0" x 8'7"

Bathroom 1.898m x 2.030m 6'3" x 7'7"

Overview

These apartments draw maximum benefit from their dual aspect open-plan design. The first floor apartment has an additional window in the hall, while the second floor incorporates dormer windows in the living area and both bedrooms.



Type I

Overview

With its pleasant views over trees and greenery, these apartments draw maximum benefit from their dual aspect open-plan design. The entrance hall incorporates a cloak cupboard, and the second bedroom could be used to create a home office or computer suite.

Kitchen/Dining/Living 3.848m x 6.441m **Floor Space** 635 sq ft

Plots 219, 351

Bedroom 2 2.400m x 3.215m 7'10" x 10'7" Bathroom 2.400m x 2.033m

7'10" x 6'8"

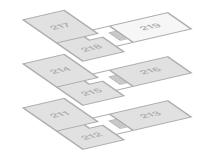
12'7" x 21'2"

10'3" x 14'2"

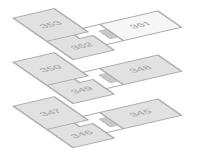
Master Bedroom 3.114m x 4.308m

Plots 211-219





Plots 345-353





14

Belmont

Overview

Complementing a practical, ergonomic kitchen, the living and dining room features french doors, offering access to the garden while creating a light-filled, flexible social space that is perfect for entertaining. Upstairs one of the two bedrooms features twin windows and a useful built-in cupboard.

Floor Space 737 sq ft

Plots 174, 175*, 290, 291*, 292, 293* First Floor

Ground Floor

1.912m x 3.540m

Living/Dining

13'4" x 15'9"

2'11" x 7'0"

WC

4.065m x 4.791m

0.900m x 2.137m

Kitchen

6'3" x 11'7"

Master Bedroom 4.065m x 3.029m 13'4" x 9'11"

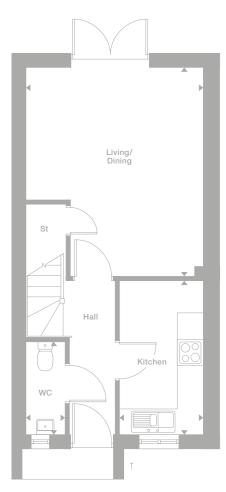
> **Bedroom 2** 4.065m x 3.030m 13'4" x 9'11"

Bathroom 1.700m x 2.167m 5'7" x 7'1"





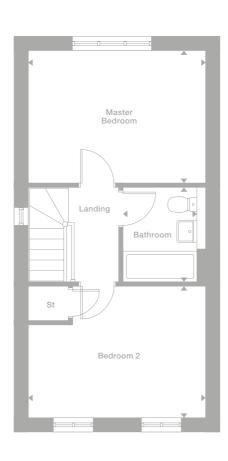
Ground Floor



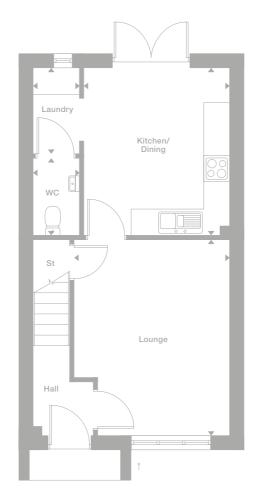
* Plots are a mirror image of plans shown above to plots 174 and 175

Kedleston Grange

First Floor



Ground Floor



Photography Con represents typical Miller Homes intervols and extensions. Heade note elevational treatments may vary. All plans in this brochure are not drawn to sc and are for illustrative purposes only. Consequently, they do not form part of any contract. Room layouts are provisional and may be subject to alteration. Please re to the "Important Notice" section at the back of this brochure for more information. Photography/CdI represents typical Miller Homes' interiors and extenors. Please note elevational treatments may vary. All plans in this brochure are not drawn to scale and are for illustrative purposes only. Consequently, they do not form part of any contract. Room layouts are provisional and may be subject to alteration. Please refer to the "important Notice" section at the back of this bnochure for more information.

Ground Floor

Lounge 3.566m x 4.494m 11'8" x 14'9"

Kitchen/Dining 3.341m x 3.837m 11'0" x 12'7"

Laundry 1.080m x 1.964m 3'7" x 6'5"

WC 1.080m x 1.780m 3'7" x 5'10"

First Floor

Master Bedroom 3.098m x 3.280m 10'2" x 10'9"

En-Suite 1.210m x 2.034m 4'0" x 6'8"

Bedroom 2 2.379m x 3.263m 7'10" x 10'8"

Bedroom 3 2.042m x 2.177m 6'8" x 7'2"

Bathroom 2.379m x 1.695m 7'10" x 5'7"

Overton

Overview

The bright, welcoming lounge opens onto a beautifully planned kitchen with a dedicated laundry space and a dining area where french doors provide an attractive focal point. The master bedroom is en-suite, and the third bedroom could be transformed into a superb home office.

Floor Space 819 sq ft

Plots

139*, 140, 237*, 238, 369, 370*

First Floor



* Plots are a mirror image of plans shown above

† Porch applicable to plots 237 and 238

Buxton

Overview

The striking L-shaped living and dining room is a wonderfully adaptable space, ideal for convivial gatherings, with french doors enhancing enjoyment of the garden. Three bedrooms, one of them en-suite, mean there is always the option of peace and privacy in this comfortable family home.

Floor Space 819 sq ft

Plots

44*, 45, 61*, 62, 63*, 64, 231, 232*, 233, 234*, 239, 240*, 241, 242*, 267*, 268, 294, 295* 309, 310*, 338, 339*, 357*, 358, 359*, 360, 372, 373*, 374, 375*

First Floor

Ground Floor

3.503m x 2.002m

2.298m x 3.210m

0.943m x 2.059m

Living 4.514m x 3.119m

Dining

11'6" x 6'7"

Kitchen

7'6" x 10'6"

3'1" x 6'9"

WC

14'10" x 10'3"

Master Bedroom 3.098m x 3.212m 10'2" x 10'6"

En-Suite 1.210m x 2.059m 4'0" x 6'9"

Bedroom 2 2.418m x 3.331m 7'11" x 10'11"

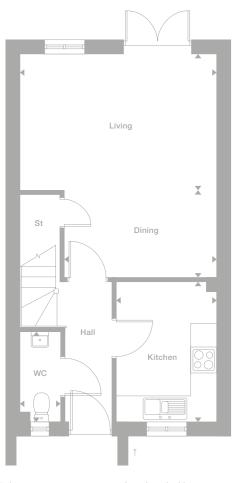
Bedroom 3 2.004m x 2.224m 6'7" x 7'4" Bathroom

2.418m x 1.695m 7'11" x 5'7"





Ground Floor

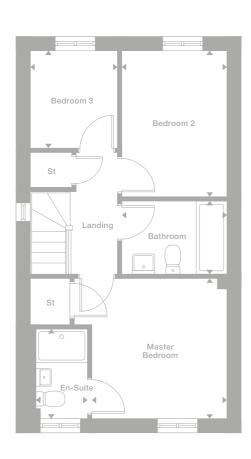


* Plots are a mirror image of plans shown above

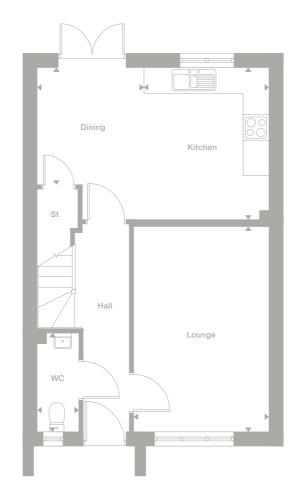
† Porch applicable to plots 44, 45, 61, 62, 63, 64

Kedleston Grange

First Floor



Ground Floor



Ground Floor

Lounge 3.104m x 4.712m 10'2" x 15'6"

Dining 2.441m x 2.704m 8'0" x 8'10"

Kitchen 2.866m x 3.503m 9'5" x 11'6"

WC 3'2" x 7'6"

First Floor

Master Bedroom 3.649m x 3.385m 12'0" x 11'1"

En-Suite 1.340m x 2.269m 4'5" x 7'5"

Bedroom 2 3.216m x 2.838m 10'7" x 9'4"

Bedroom 3 1.998m x 2.838m 6'7" x 9'4"

Bathroom 1.700m x 1.955m 5'7" x 6'5"

Tiverton

Overview

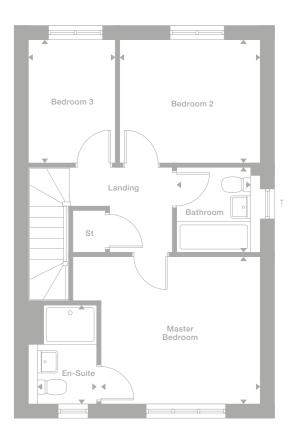
An impressive, well proportioned lounge shares the ground floor with a practical, stylish dining kitchen incorporating french doors, bringing a light, airy ambience and making barbecues or coffee on the patio an easy option. The en-suite master bedroom adds convenience with a dash of luxury.

Floor Space 956 sq ft

Plots

32*, 33, 36*, 37*, 38*, 39*, 42, 43, 50*, 59*, 60, 66, 67*, 103*, 106*, 110*, 176, 236, 280, 281*, 282, 296, 306*, 312, 313, 332, 333*, 341*, 342, 387, 388

First Floor



* Plots are a mirror image of plans shown above

† Window only applicable on detached versions

Eaton

Overview

Both the magnificent bay-windowed lounge and the family kitchen are dual aspect, with french doors bringing a special appeal to the dining area. There is a separate laundry, and the charming en-suite master bedroom is also dual aspect, creating a bright, relaxing private retreat.

Floor Space 1,016 sq ft

Plots

28*, 34, 40*, 46*, 49, 54, 55*, 58, 71*, 84*, 104, 105, 111*, 112, 134*, 137, 159, 177*, 201, 203*, 222*, 235*, 283*, 297*, 300*, 305, 311, 314*, 329, 344, 356, 371*, 389*

First Floor

Ground Floor

3.925m x 5.543m

2.935m x 2.658m

2.935m x 2.885m

2.095m x 1.920m

1.082m x 1.445m

Lounge

12'11" x 18'2"

Kitchen

9'8" x 8'9"

9'8" x 9'6"

Laundry

6'10" x 6'4"

3'7" x 4'9"

WC

Dining

Master Bedroom 3.400m x 3.120m 11'2" x 10'3"

> En-Suite 1.777m x 2.060m 5'10" x 6'9"

Bedroom 2 2.992m x 3.317m 9'10" x 10'11"

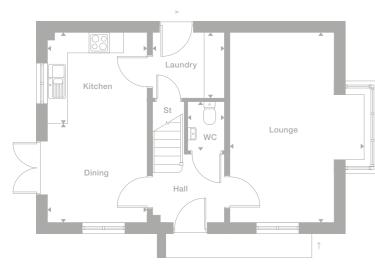
Bedroom 3 8'6" x 7'8" Bathroom

2.133m x 1.700m 7'0" x 5'7"

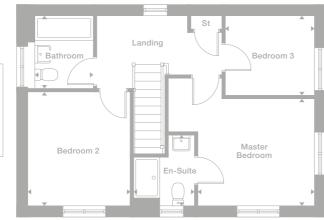




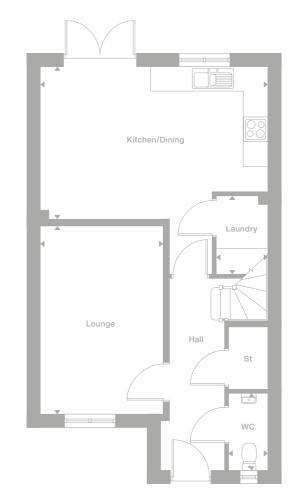
Ground Floor



First Floor



Ground Floor



* Plots are a mirror image of plans shown above

† Porch applicable to plots 104, 112, 134, 137, 177, 203, 311, 344

Kedleston Grange

Door not applicable to plots 40, 46, 54, 58, 71, 84, 105, 111, 112, 137, 201, 203, 222, 300, 389

nents may vary. All plans in this brochure are not drawn to scal purposes only. Consequently, they do not form part of any is are provisional and may be subject to alteration. Please refe

Ground Floor

Lounge 3.005m x 4.595m 9'10" x 15'1"

Kitchen/Dining 5.553m x 3.723m 18'3" x 12'3"

Laundry 1.889m x 1.260m 6'2" x 4'2"

WC 3'1" x 6'1"

First Floor

Master Bedroom 2.842m x 3.852m 9'4" x 12'8"

En-Suite 2.521m x 1.210m 8'3" x 4'0"

Bedroom 2 2.618m x 3.532m 8'7" x 11'7"

Bedroom 3 8'3" x 10'4"

Bedroom 4 2.939m x 2.051m 9'8" x 6'9"

Bathroom 1.700m x 2.054m 5'7" x 6'9"

Blackwood

Overview

From the cloak cupboard in the hall to the en-suite master bedroom, this is a home filled with thoughtful details. The bright dining kitchen, which includes a separate laundry area and french doors opening to the garden, provides a natural hub for family life.

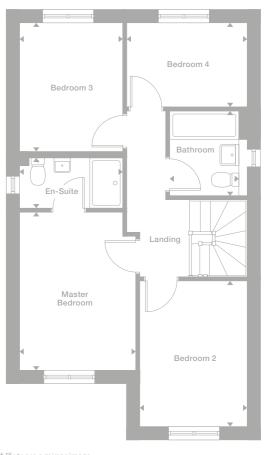
Floor Space

1,088 sq ft

Plots

53*, 81, 82, 83, 107, 108, 109, 138, 141, 168, 169*, 172*, 173*, 330, 331*, 334*, 335*, 336*, 337*

First Floor



* Plots are a mirror image of plans shown above

Riverwood

Overview

The attractive canopied entrance introduces an adaptable and inviting interior. The elegant lounge complements a dramatic family kitchen featuring a light, open dining area with french doors. perfect for convivial entertaining and lively gatherings, and the four bedrooms include an en-suite master bedroom.

Floor Space

1,219 sq ft

Plots

25*, 26*, 29*, 30, 65*, 70*, 126*, 127, 143*, 144*, 145*, 147*, 148*, 149*, 150, 178*, 179*, 180*, 181, 184, 195, 196*, 257, 258, 261*, 262*, 269*, 271, 272, 273, 274*, 275, 276, 343*, 367, 377*, 378*, 379*, 382, 383, 384

First Floor

Ground Floor

Kitchen/Dining

6.476m x 4.511m

0.950m x 2.001m

21'3" x 14'10"

WC

3'1" x 6'7"

Lounge 3.576m x 4.536m

11'9" x 14'11"

Master Bedroom 11'9" x 10'4"

> En-Suite 2.510m x 1.210m 8'3" x 4'0"

Bedroom 2 2.757m x 4.016m 9'1" x 13'2"

Bedroom 3 11'11" x 8'7"

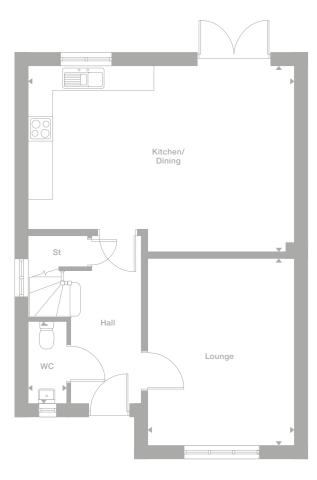
Bedroom 4 2.807m x 2.682m 9'3" x 8'10"

Bathroom 2.510m x 1.947m 8'3" x 6'5"

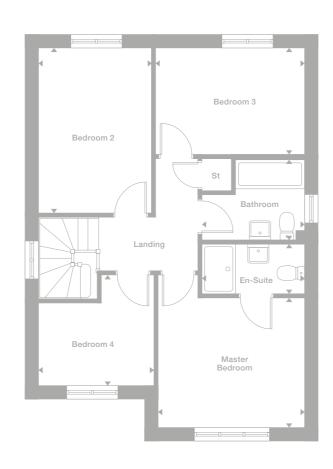




Ground Floor



First Floor





* Plots are a mirror image of plans shown above

22

Ground Floor

Kitchen 2.587m x 2.898m 8'6" x 9'6"

Dining 2.587m x 2.313m 8'6" x 7'7"

Lounge 4.740m x 4.549m 15'7" x 14'11"

WC 0.917m x 2.147m 3'0" x 7'1"

First Floor

Bedroom 2 4.740m x 3.774m 15'7" x 12'5"

Bedroom 3 2.506m x 3.178m 8'3" x 10'5"

Bedroom 4 2.141m x 2.147m 7'0" x 7'1"

Bathroom 2.506m x 3.109m 8'3" x 10'2"

Second Floor

Master Bedroom 3.554m x 3.941m 11'8" x 12'11"

En-Suite 2.127m x 2.324m 7'0" x 7'7"

Dressing 2.320m x 2.118m 7'7" x 6'11"

Auden

Overview

The breathtaking dual aspect lounge, extending into a conservatory-style bay with french doors, instantly marks this out as a home of exceptional quality. The kitchen conveniently adjoins the dining room, and the luxurious master en-suite bedroom features a dressing room and a delightful dormer window.

Floor Space

1,269 sq ft

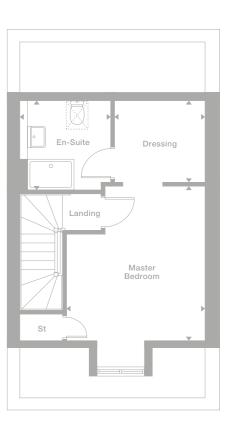
Plots

51*, 52, 68, 69*, 79*, 80, 135*, 136, 157*, 158, 166, 167*, 170, 171*, 206, 207*, 208, 209*, 220, 221*, 252, 253*, 254, 255*, 277*, 278, 279, 307, 308*

Second Floor



* Plots are a mirror image of plans shown above



† Windows not applicable to plots 166 and 278

Baywood

Overview

With dual aspect windows in the kitchen, the study and two of the four bedrooms, complemented by a striking feature bay window in the lounge and french doors in the dining room, this is an exceptionally bright, inspiring family home. The master bedroom is en-suite.

Floor Space 1,408 sq ft

Plots

19*, 23, 24*, 27*,

41, 125, 128*, 142, 146*, 165*, 183, 185, 194*, 204*, 251*, 256, 264, 265, 270*, 340, 368, 376*, 380, 381, 385, 386*

First Floor

Ground Floor

3.517m x 3.960m

2.126m x 1.760m

Lounge 4.362m x 4.160m

14'4" x 13'8"

11'6" x 13'0"

Laundry

7'0" x 5'9"

11'6" x 9'6"

7'4" x 8'7"

3'8" x 4'9"

2.244m x 2.611m

1.125m x 1.450m

Dining 3.517m x 2.904m

Study

WC

Kitchen

Master Bedroom 3.574m x 3.689m 11'9" x 12'11"

> **En-Suite** 2.044m x 1.760m 6'8" x 5'9"

Bedroom 2 3.519m x 3.238m 11'7" x 10'7"

Bedroom 3 2.471m x 3.534m 81" x 117"

Bedroom 4 3.514m x 3.082m 11'6" x 10'1"

Bathroom 3.215m x 1.700m 10'7" x 5'7"

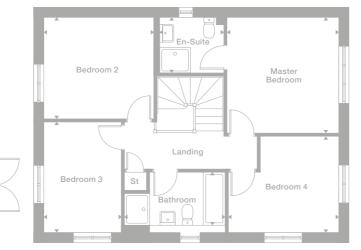




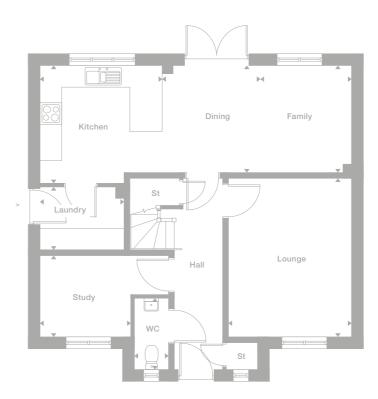
Ground Floor



First Floor



Ground Floor



> Door not applicable to plot 266

* Plots are a mirror image of plans shown above > Door not applicable to plots 125, 142, 194, 251, 256, 265, 376

Kedleston Grange

Photography/CGI represents typical Miller Homes' interiors and exteriors. Please note elevational treatments may vary. All plans in this brochure are not drawn to scale and are for illustrative purposes only. Consequently, they do not form part of any contract. Room layouts are provisional and may be subject to alteration. Please refer to the "important Notice" section at the back of this brochure for more information.

Ground Floor

Lounge 3.400m x 4.368m 11'2" x 14'4"

Kitchen 3.360m x 3.260m 11'0" x 10'8"

Laundry 2.306m x 1.741m 7'7" x 5'9"

Dining 2.700m x 2.962m 8'10" x 9'9"

Family 2.520m x 2.962m 8'3" x 9'9"

Study 2.495m x 2.236m 8'2" x 7'4"

WC 0.950m x 1.974m 3'1" x 6'6"

First Floor

Master Bedroom 3.537m x 3.193m 11'7'' x 10'6''

Dressing 2.363m x 2.006m 7'9" x 6'7"

En-Suite 1 2.363m x 1.632m 7'9" x 5'4"

Bedroom 2 2.495m x 3.274m 8'2" x 10'9"

En-Suite 2 1.746m x 1.620m 5'9" x 5'4"

Bedroom 3 2.490m x 3.656m 8'2" x 12'0"

Bedroom 4 2.889m x 2.400m 9'6" x 7'10"

Bathroom 2.085m x 1.943m 6'10'' x 6'4''

Cedarwood

Overview

The bright kitchen and dining room, with its french doors leading out from the dining area, presents a wonderfully flexible forum for family life. There is a private study, and the two en-suite bedrooms include a sumptuous master suite with a bright walk-through dressing room.

Floor Space

1,448 sq ft

Plots

31, 182, 202, 205*, 210, 266*, 366

First Floor



* Plots are a mirror image of plans shown above

Kingwood

Overview

A well-proportioned lounge and a dedicated dining room complement the superb informality of the bright, airy kitchen, creating a perfect home for the family that enjoys entertaining. And the two en-suite bedrooms, one with a dressing room, present the option of offering luxurious guest accommodation

Floor Space 1,448 sq ft

Plots 259*, 260, 263

First Floor

Ground Floor

3.025m x 3.475m

Family/Breakfast

5.105m x 3.475m

1.760m x 1.785m

2.730m x 3.350m

0.877m x 1.785m

Lounge 3.242m x 5.228m

10'8" x 17'2"

Kitchen

9'11" x 11'5"

16'9" x 11'5"

Laundry

5'9" x 5'10"

8'11" x 11'0"

2'11" x 5'10"

Dining

WC

Master Bedroom 2.951m x 3.823m 9'8" x 12'7"

Dressing 2.614m x 1.701m 877" x 5'7"

En-Suite 1 1.694m x 2.109m 5'7" x 6'11"

Bedroom 2 3.299m x 3.216m 10'10'' x 10'7''

En-Suite 2 2.263m x 1.815m 7'5" x 5'11"

Bedroom 3 2.420m x 3.635m 7'11" x 11'11"

> **Bedroom 4** 2.614m x 3.142m 8'7" x 10'4"

Bathroom 2.910m x 1.695m 9'7'' x 5'7''





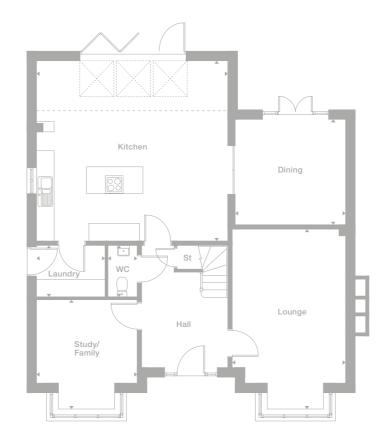
Ground Floor



First Floor



Ground Floor



* Plots are a mirror image of plans shown above

26

Photography/Car represents typical Miller Homes' interiors and extendes. Prease note elevational treatments may vary. All plans in this brochure are not drawn to sca and are for illustrative purposes only. Consequently, they do not form part of any contract. Room layouts are provisional and may be subject to alteration. Please refit to the "Important Notice" section at the back of this brochure for more information. Photography/CGI represents typical Miller Homes' interiors and exteriors. Please note elevational treatments may vary. All plans in this brochure are not drawn to scal and are for illustrative purposes only. Consequently, they do not form part of any contract. Room layouts are provisional and may be subject to alteration. Please refer to the "important Notice" section at the back of this brochure for more information.

Ground Floor

Lounge 3.833m x 6.104m 12'7" x 20'0"

Dining 3.733m x 3.529m 12'3" x 11'7"

Kitchen 6.456m x 6.085m 2l'2" x 20'0"

Laundry 2.325m x 1.724m 7'8" x 5'8"

Study/Family 3.411m x 3.729m 11'2" x 12'3"

WC 0.993m x 1.724m 3'3" x 5'8"

First Floor

Master Bedroom 3.411m x 4.437m 11'2" x 14'7"

Dressing 2.500m x 2.560m 8'2" x 8'5"

En-Suite 1 2.500m x 1.700m 8'2" x 5'7"

Bedroom 2 3.889m x 2.623m 12'9" x 8'7"

En-Suite 2 2.533m x 1.439m 8'4" x 4'9"

Bedroom 3 3.845m x 3.109m 12'7'' x 10'2''

Bedroom 4 3.890m x 2.532m 12'9" x 8'4"

Bedroom 5 2.933m x 2.334m 9'7" x 7'8"

Bathroom 2.563m x 2.011m 8'5" x 6'7"

Oxford

Overview

From the superb hall and gallery landing to the sumptuous dual aspect master suite, this is as an outstandingly impressive residence. Bay windows enhance the lounge and the family room, the breathtaking island kitchen features roof windows and bifold doors, and two bedrooms are en-suite.

Floor Space 2,130 sq ft

Plots

20, 21, 22, 35, 47*, 48*, 56, 57, 361, 362, 363, 364*, 365*

First Floor



* Plots are a mirror image of plans shown above

"Buying a property is one of the most important decisions in life and I am delighted that Miller Homes made it an easy one for me." Chris Mackenzie Miller Home Owner

"We are so impressed with the exceptional customer service and quality of our home that we've recommended Miller Homes to a friend." Helen Moscrop Miller Home Owner

The Miller Difference

listen to you right from

the start. From the day

you first look around a showhome until long

after you've moved in,

we're here to offer help

and support. We've been

doing this a long time so

We don't want you to

just be satisfied, we want

you to be proud of your

new home and delighted

by the whole experience.

and for the teams that

acknowledged experts

build them. We are

notice the quality of our service as we guide

you through the many

It's a customer iournev

that has taken 85 years

of workmanship and job

after our teams, we train

satisfaction. We look

and employ the best

people and we reward safe and careful practice.

different ways of

buying your home.

to perfect.

We're enormously proud of the homes we've been vour customer journey – building for the last 85 it's designed not just to years, and throughout please you, but to exceed that time we've been your expectations. listening to our customers and learning from them. When you become a Miller customer, we'll

From insisting on the best workmanship and the highest quality materials right through to recognising our responsibilities to the environment.

During this time we've seen many generations of we have a vast amount families enjoy our homes and developments, and we've seen the happy, thriving communities they've become.

Trust

For us, the most important We want you to people are the customers recommend us, too. who choose our homes Pushing up standards in which to build their future. Their satisfaction We frequently win and confidence in us, from awards for the guality our very first meeting of our homes. For their generous specification, onwards, is a key measure of our success. skilful construction, beautiful locations,

We're proud of the independent surveys that consistently show our high levels of customer in the field. You can see satisfaction. That's the real the quality of our barometer of our quality product and you will and our service.

Helping where we can Keeping you involved

We invest everything into First you'll meet your sales adviser who will give you any help you need in choosing and buying your home. Then your site manager, who will supervise the build of your home and answer your questions along the way.

We'll invite you to a pre-plaster meeting with your site manager during the construction of your new home, where you'll get to see, of experience to draw on. first hand, the attention to detail, care and craftsmanship involved.

> Wherever practical, we ask you to choose your own kitchen and bathroom including your own tiles, worktops, appliances and other options. Your home becomes personal to you long before we've finished building it.

A Better Place

We don't just create more homes, we enhance locations with our developments. Places where people will make friends, enjoy family life and take pride in their neighbourhoods and surroundings. We provide a unique mymillerhome.com website to keep you up to date on the build progress of your home We know the importance and to help you get to know the area, your neighbours and live more sustainably once you've moved in.

For your future

For us, success is building exceptional homes, in sustainable communities. And that's how we've built a business that goes from strength to strength.







Kedleston Grange

28

The area has an excellent choice of shops, takeaways, hairdressers and other services. A Co-op Food and a Premiere convenience store, both around five minutes' walk away, provide most daily essentials, and a small precinct a little further on at Blenheim Parade includes a Tesco Express, a newsagent, a delicatessen, a pharmacy and another Co-op. Park Farm Shopping Centre, less than a mile away, incorporates more than 50 retailers, from national chains to local independent traders and a post office. It is also the site of Allestree Library, a Choices Health Club with a well-equipped gym, a large medical practice and an optician. There is a second medical practice and a dental surgery adjacent to the Centre.







Trophy organised by The Derbyshire Rural Community Council








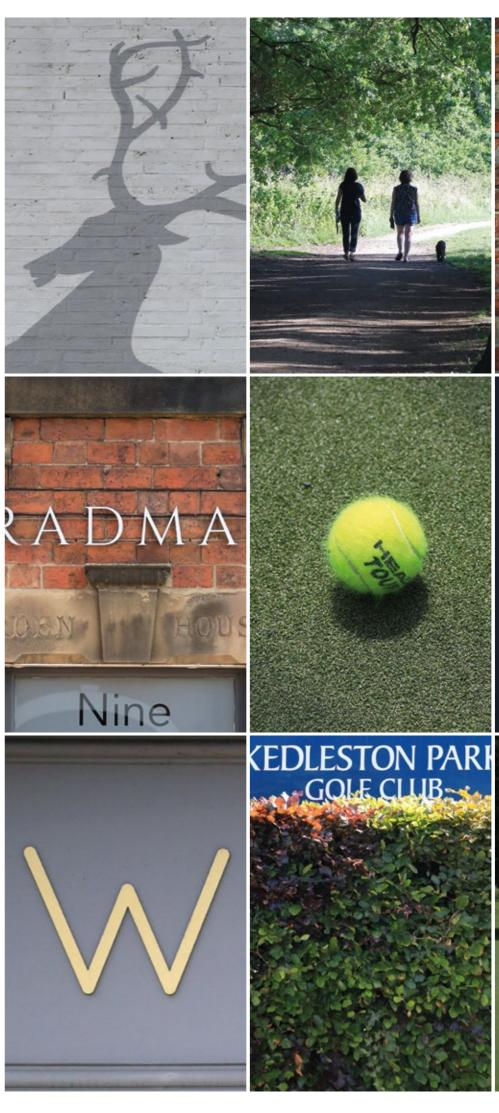
THE KINGS HEAD E ANGELO'S BISTRO



Allestree's two primary schools are both within a short walk of Kedleston Grange. The nearest, Portway Junior School, is assessed by Ofsted as 'Good', and Lawn Primary, located beside the Park Farm Centre, is acclaimed by Ofsted as 'Outstanding'. For secondary education, Allestree Woodlands School is just 600 yards from the development.

The excellent choice of nearby pubs includes the delightful, traditional Joiners Arms at Quarndon Village, around ten minutes' walk away, and there are several restaurants in easy reach. The area is also particularly rich in green spaces and outdoor leisure amenities. The magnificent Kedleston Park, north west of the development, offers endless opportunities for walking through ancient woodlands and beside the lake with its fascinating wildlife. The Park includes the spectacular Kedleston Hall, an 18C Adam mansion as well as a golf club with a challenging par 72 course. Allestree Park, to the west, also has a lake, woodlands and a golf course, and the popular, familyfriendly Markeaton Park lies to the south











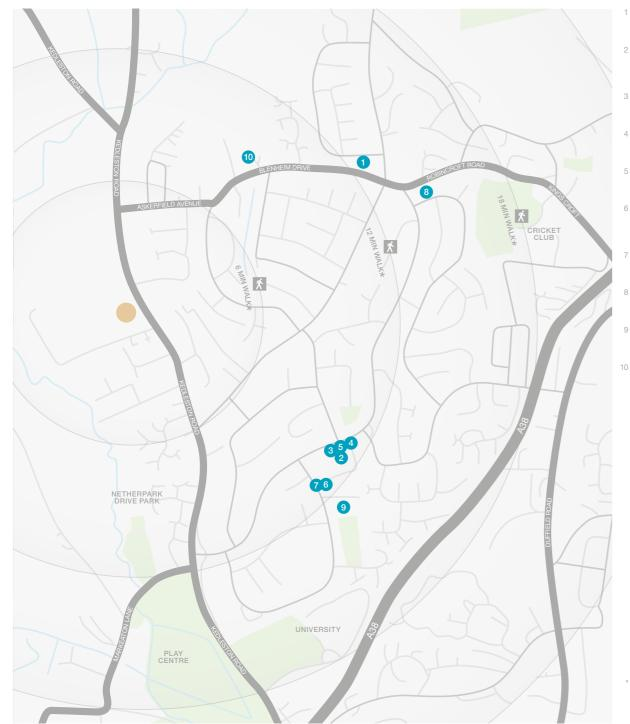








When you leave the car at home and explore the local area by foot or bicycle, you get to know it so much better. And by using local shops and services, you'll help to keep the neighbourhood vibrant and prosperous. Every place has its own personality, and once you move in you'll soon find your favourite walks, and the shops you like best. As a starting point this map shows some of the most useful features and services within a short stroll or bike ride.



1 Traditional Pharmacy 1 Blenheim Parade 01332 559 407

2 Park Farm Centre Post Office Park Farm Centre 01332 550 045

3 Allestree Library Park Farm Centre 01332 559 761

4 Choices Health Club Park Farm Drive 01332 553 845

5 Park Farm Medical Centre 3 Park Farm Centre 01332 559 402

6 Macklin Street Park Farm Surgery Park Farm Drive 01332 340 381

7 Allestree Dental Practice Park Farm Drive 01332 559 124

8 Portway Junior School Robincroft Road 01332 550 113

9 Lawn Primary School Norbury Close 01332 550 178

10 Allestree Woodlands School Blenheim Drive 01332 551 921

Times stated are averages based or approximate distances and would be dependent on the route taken. Based on: 0.5km = 5 to 7 mins walk 1.0km = 10 to 14 mins walk 1.5km = 15 to 21 mins walk



Please see millerhomes.co.uk for development opening times or call 03301 620 403

From Derby City Centre

Leave Derby City Centre by the A6 King Street, then join Kedleston Road following signs for Quarndon and the University. Carry on across the junction with the A38 Ring Road, staying on Kedleston Road, and approximately a mile after passing the entrance to the University of Derby on the right, Kedleston Grange is on the left.

From M1 junction 25 From junction 25, join the A52 Brian Clough Way westbound for Nottingham and Derby. Stay on the Brian Clough Way for around seven and a half miles, and at Pentagon Island follow the sign for the City Centre, then move into the right lane for City Centre North. Go through the Underpass and take the left lane for the A6 and Matlock. Carry on into King Street, then follow the directions above.

Sat Nav: DE22 2NF





ortant Notice

36

Although every care has been taken to ensure the accuracy of all the information given, the contents do not form part Although every care has been taken to ensure the accuracy of all the information given, the contents do not form part of any contract, or constitute a representation or warranty, and, as such, should be treated as a guide only. Interested parties should check with the Sales Adviser and confirm all details with their solicitor. The developer reserves the right to amend the specification, as necessary, without prior notice, but to an equal or higher standard. Please note that items specified in literature and showhomes may depict appliances, fittings and decorative finishes that do not form part of the standard specification. The project is a new development which is currently under construction. Measurements provided have not been surveyed on-site. The measurements have been taken from architect's plans, and, as such, may be subject to variation during the course of construction. Not all the units described have been completed at the time of going to print and measurements and dimensions should be checked with the Sales Adviser and confirmed with solicitors.

the place to be[®]

The homes we build are the foundations of sustainable communities that will flourish for generations to come. We work in harmony with the natural environment, protecting and preserving it wherever we can. With our customers, colleagues and partners, we strive to promote better practices and ways of living. We're playing our part in making the world A Better Place.

a better place*



Registered Developer

Why Miller Homes?

We've been building homes since 1934, that's three generations of experience. We've learned a lot about people and that's made a big difference to what we do and how we do it.

We're enormously proud of the homes we build, combining traditional craftsmanship with new ideas like low carbon technologies. The big difference is that we don't stop caring once we've finished the building, or when we've sold the house, or even once you've moved in. We're there when you need us, until you're settled, satisfied and inviting your friends round.

This brochure is printed on GaleriArt and contains material sourced from responsibly managed forests. It's certified by the Forest Stewardship Council, an organisation dedicated to promoting responsible forest management and manufacture of wood products, like paper. It's a small thing, we know, but enough small things make a big difference. Please recycle this brochure and help make that difference.

millerhomes.co.uk

miller homes

the place to be